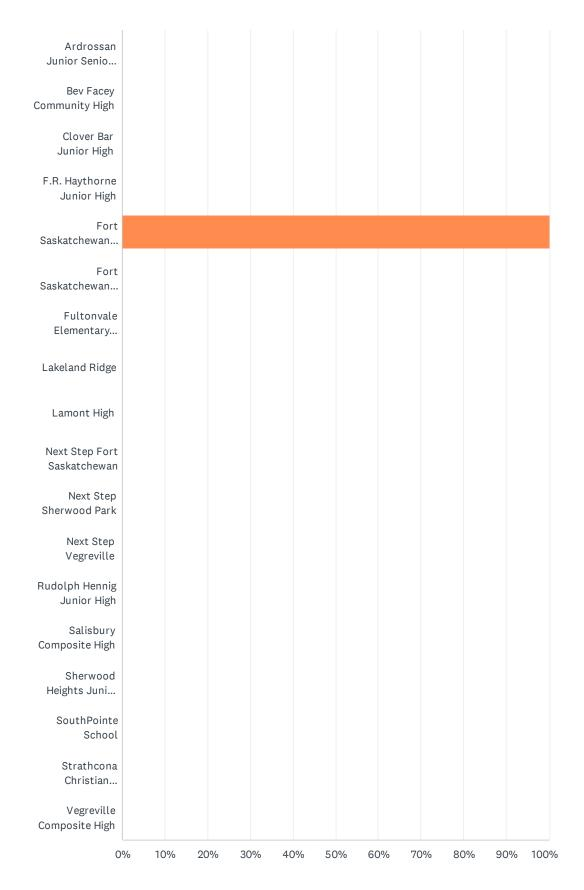
### Q1 What school do you currently attend?

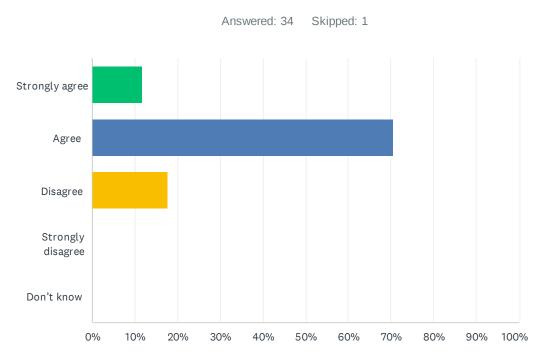
Answered: 35 Skipped: 0

#### 2023-24 EIPS Annual Feedback Survey: For Students



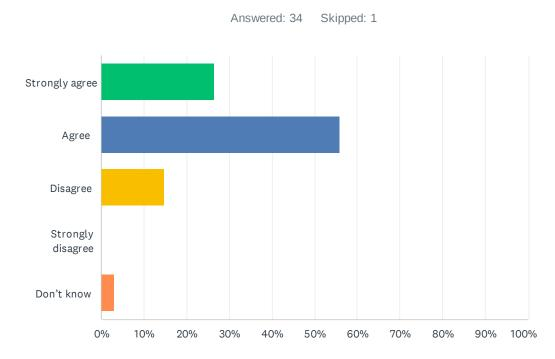
#### 2023-24 EIPS Annual Feedback Survey: For Students

ANSWER CHOICES	RESPONSES	
Ardrossan Junior Senior High	0.00%	0
Bev Facey Community High	0.00%	0
Clover Bar Junior High	0.00%	0
F.R. Haythorne Junior High	0.00%	0
Fort Saskatchewan Christian	100.00%	35
Fort Saskatchewan High	0.00%	0
Fultonvale Elementary Junior High	0.00%	0
Lakeland Ridge	0.00%	0
Lamont High	0.00%	0
Next Step Fort Saskatchewan	0.00%	0
Next Step Sherwood Park	0.00%	0
Next Step Vegreville	0.00%	0
Rudolph Hennig Junior High	0.00%	0
Salisbury Composite High	0.00%	0
Sherwood Heights Junior High	0.00%	0
SouthPointe School	0.00%	0
Strathcona Christian Academy Secondary	0.00%	0
Vegreville Composite High	0.00%	0
TOTAL		35



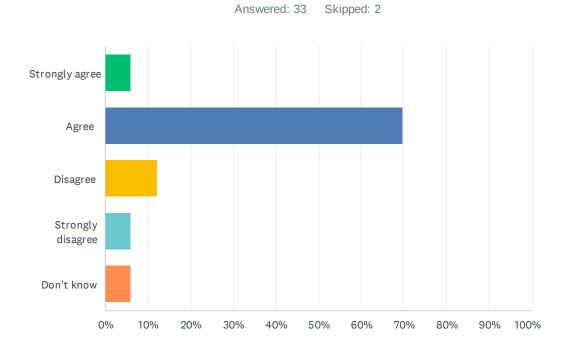
#### Q2 At school, my individual learning needs are met.

ANSWER CHOICES	RESPONSES	
Strongly agree	11.76%	4
Agree	70.59%	24
Disagree	17.65%	6
Strongly disagree	0.00%	0
Don't know	0.00%	0
TOTAL		34



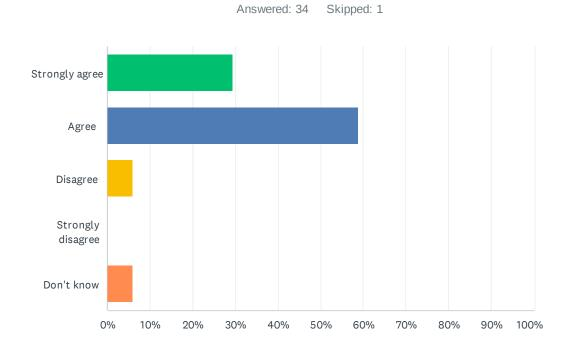
#### Q3 At school, I'm encouraged to do my best.

ANSWER CHOICES	RESPONSES	
Strongly agree	26.47%	9
Agree	55.88%	19
Disagree	14.71%	5
Strongly disagree	0.00%	0
Don't know	2.94%	1
TOTAL		34



#### Q4 I'm demonstrating growth in literacy.

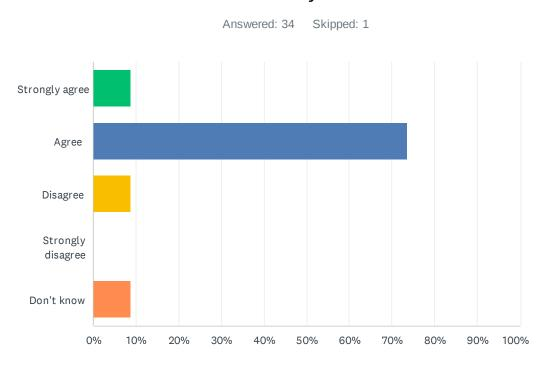
ANSWER CHOICES	RESPONSES	
Strongly agree	6.06%	2
Agree	69.70%	23
Disagree	12.12%	4
Strongly disagree	6.06%	2
Don't know	6.06%	2
TOTAL		33



#### Q5 I'm demonstrating growth in numeracy.

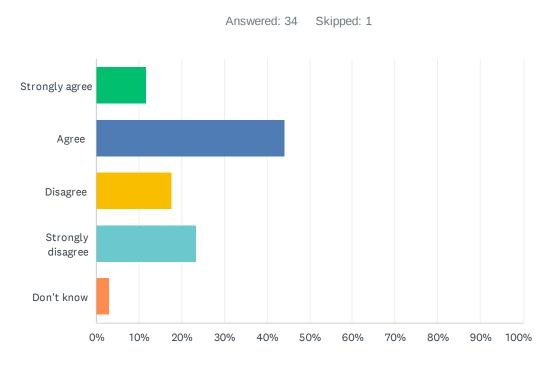
ANSWER CHOICES	RESPONSES	
Strongly agree	29.41%	10
Agree	58.82%	20
Disagree	5.88%	2
Strongly disagree	0.00%	0
Don't know	5.88%	2
TOTAL		34

### Q6 I have an understanding of First Nations, Métis and Inuit culture and history.



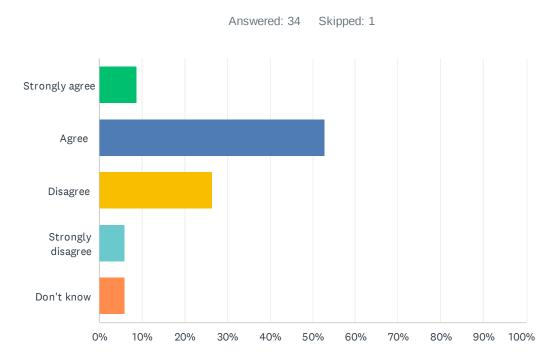
ANSWER CHOICES	RESPONSES	
Strongly agree	8.82%	3
Agree	73.53%	25
Disagree	8.82%	3
Strongly disagree	0.00%	0
Don't know	8.82%	3
TOTAL		34

### Q7 I'm learning the knowledge, skills and attitudes necessary to be successful in life.



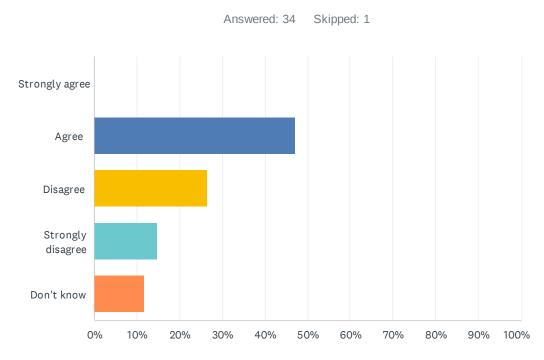
ANSWER CHOICES	RESPONSES	
Strongly agree	11.76%	4
Agree	44.12%	15
Disagree	17.65%	6
Strongly disagree	23.53%	8
Don't know	2.94%	1
TOTAL		34

#### Q8 I feel supported by my school as I prepare for life beyond high school.



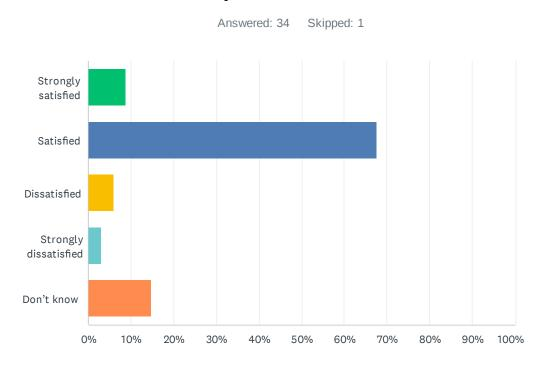
ANSWER CHOICES	RESPONSES
Strongly agree	8.82% 3
Agree	52.94% 18
Disagree	26.47% 9
Strongly disagree	5.88% 2
Don't know	5.88% 2
TOTAL	34





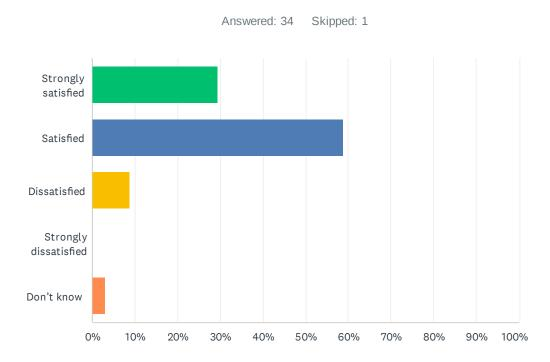
ANSWER CHOICES	RESPONSES
Strongly agree	0.00% 0
Agree	47.06% 16
Disagree	26.47% 9
Strongly disagree	14.71% 5
Don't know	11.76% 4
TOTAL	34

## Q10 How satisfied are you with the quality of education you're receiving at your school?



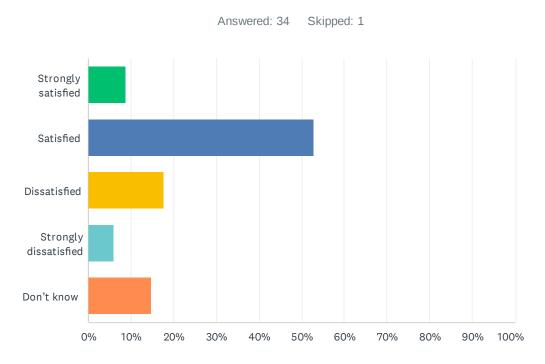
ANSWER CHOICES	RESPONSES	
Strongly satisfied	8.82%	3
Satisfied	67.65%	23
Dissatisfied	5.88%	2
Strongly dissatisfied	2.94%	1
Don't know	14.71%	5
TOTAL		34

#### Q11 How satisfied are you with the quality of teaching you're receiving?



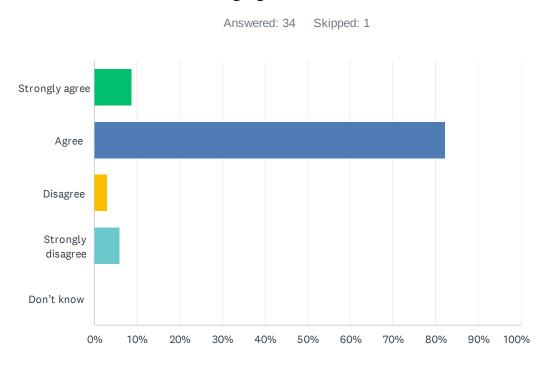
ANSWER CHOICES	RESPONSES
Strongly satisfied	29.41% 10
Satisfied	58.82% 20
Dissatisfied	8.82% 3
Strongly dissatisfied	0.00% 0
Don't know	2.94% 1
TOTAL	34

#### Q12 How satisfied are you with the leadership at your school?

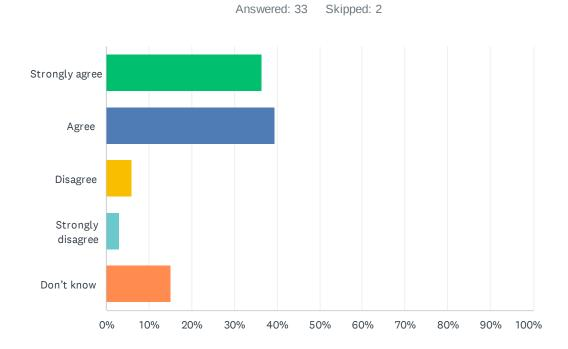


ANSWER CHOICES	RESPONSES
Strongly satisfied	8.82% 3
Satisfied	52.94% 18
Dissatisfied	17.65% 6
Strongly dissatisfied	5.88% 2
Don't know	14.71% 5
TOTAL	34

### Q13 My school encourages students to be responsible, respectful and engaged citizens.



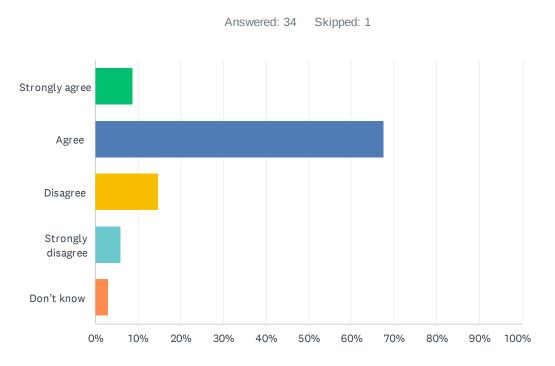
ANSWER CHOICES	RESPONSES	
Strongly agree	8.82%	3
Agree	82.35%	28
Disagree	2.94%	1
Strongly disagree	5.88%	2
Don't know	0.00%	0
TOTAL		34



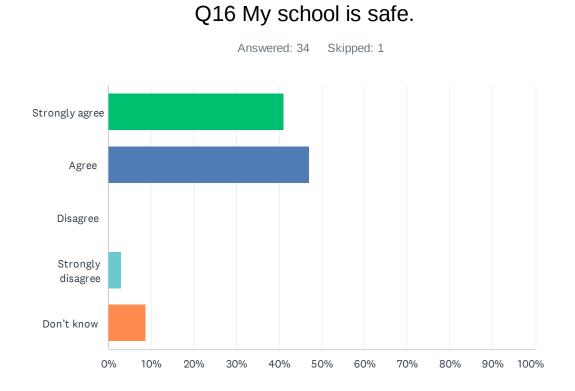
#### Q14 The staff at my school care about me.

ANSWER CHOICES	RESPONSES	
Strongly agree	36.36%	12
Agree	39.39%	13
Disagree	6.06%	2
Strongly disagree	3.03%	1
Don't know	15.15%	5
TOTAL		33

### Q15 My school expects students to behave responsibly, and if not, they're dealt with fairly.

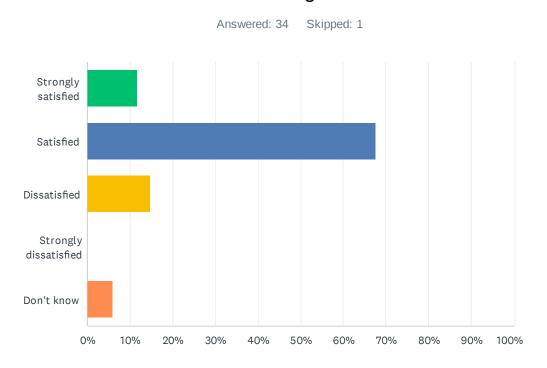


ANSWER CHOICES	RESPONSES	
Strongly agree	8.82%	3
Agree	67.65%	23
Disagree	14.71%	5
Strongly disagree	5.88%	2
Don't know	2.94%	1
TOTAL		34



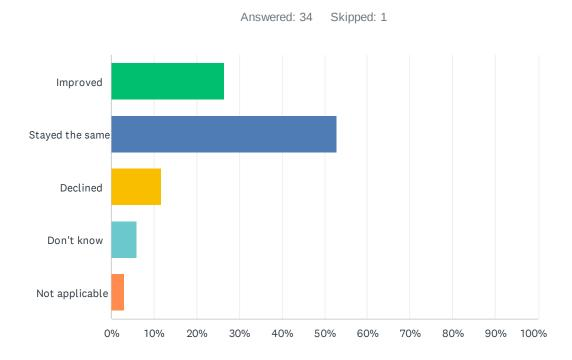
ANSWER CHOICES	RESPONSES
Strongly agree	41.18% 14
Agree	47.06% 16
Disagree	0.00% 0
Strongly disagree	2.94% 1
Don't know	8.82% 3
TOTAL	34

### Q17 How satisfied are you with the resources available to support your learning?

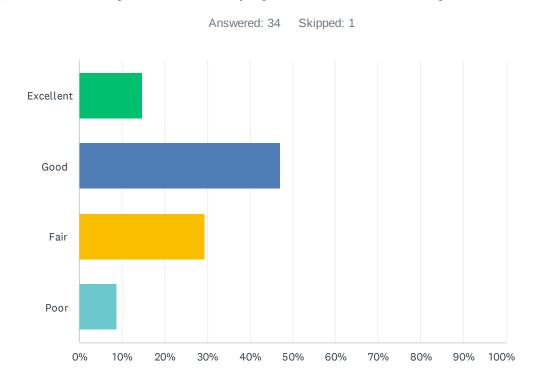


ANSWER CHOICES	RESPONSES	
Strongly satisfied	11.76%	4
Satisfied	67.65%	23
Dissatisfied	14.71%	5
Strongly dissatisfied	0.00%	0
Don't know	5.88%	2
TOTAL		34

### Q18 In your opinion, has the quality of education you've experienced improved, stayed the same or declined in the past three years?



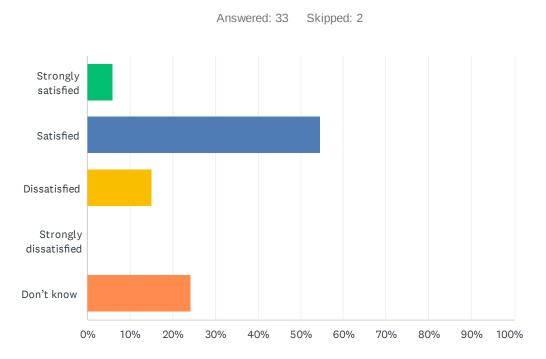
ANSWER CHOICES	RESPONSES
Improved	26.47%
Stayed the same	52.94% 18
Declined	11.76%
Don't know	5.88%
Not applicable	2.94%
TOTAL	34



### Q19 How do you rate the physical condition of your school?

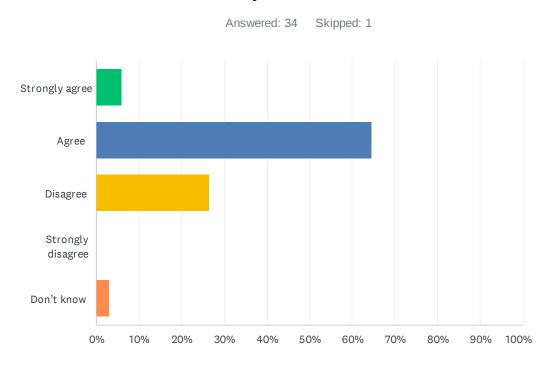
ANSWER CHOICES	RESPONSES	
Excellent	14.71%	5
Good	47.06%	16
Fair	29.41%	10
Poor	8.82%	3
TOTAL		34

#### Q20 How satisfied are you with the opportunities provided for your parents and caregivers to be involved in your education?Refer to the EIPS Parent Engagement overview for examples of involvement and engagement opportunities that help support student success.



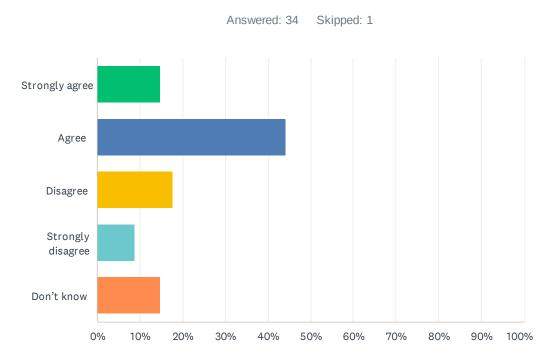
ANSWER CHOICES	RESPONSES	
Strongly satisfied	6.06%	2
Satisfied	54.55%	18
Dissatisfied	15.15%	5
Strongly dissatisfied	0.00%	0
Don't know	24.24%	8
TOTAL		33

### Q21 Teachers keep me informed about my progress and achievement in my courses.



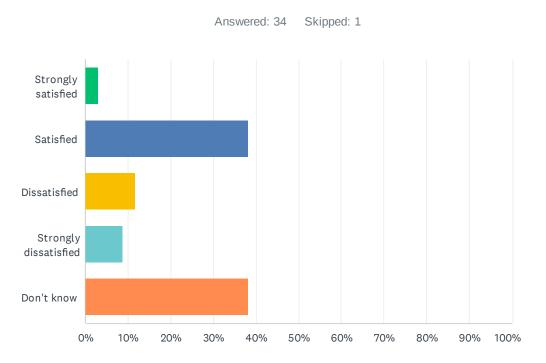
ANSWER CHOICES	RESPONSES	
Strongly agree	5.88%	2
Agree	64.71%	22
Disagree	26.47%	9
Strongly disagree	0.00%	0
Don't know	2.94%	1
TOTAL		34

## Q22 I can openly and honestly communicate with teachers, staff and students at my school.



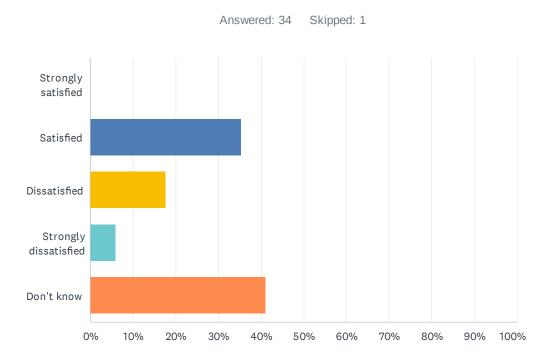
ANSWER CHOICES	RESPONSES	
Strongly agree	14.71%	5
Agree	44.12%	15
Disagree	17.65%	6
Strongly disagree	8.82%	3
Don't know	14.71%	5
TOTAL		34

# Q23 How satisfied are you with the Division's commitment to engaging stakeholders—including students—about matters that affect decision-making and public education?



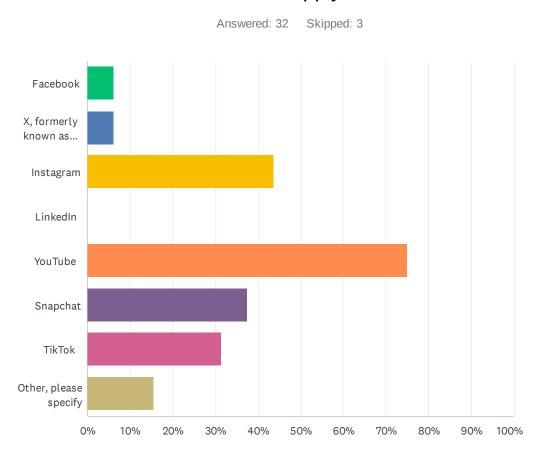
ANSWER CHOICES	RESPONSES	
Strongly satisfied	2.94%	1
Satisfied	38.24%	13
Dissatisfied	11.76%	4
Strongly dissatisfied	8.82%	3
Don't know	38.24%	13
TOTAL		34

### Q24 How satisfied are you with the Division's commitment to advocating for public education?



ANSWER CHOICES	RESPONSES	
Strongly satisfied	0.00%	0
Satisfied	35.29%	12
Dissatisfied	17.65%	6
Strongly dissatisfied	5.88%	2
Don't know	41.18%	14
TOTAL		34

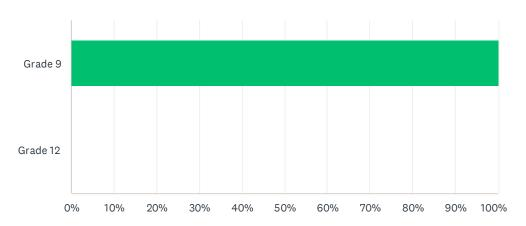
# Q25 The Division and schools often share news and information on social media. Which of the following social media platforms do you use? Check all that apply.



ANSWER CHOICES	RESPONSES
Facebook	6.25% 2
X, formerly known as Twitter	6.25% 2
Instagram	43.75% 14
LinkedIn	0.00% 0
YouTube	75.00% 24
Snapchat	37.50% 12
TikTok	31.25% 10
Other, please specify	15.63% 5
Total Respondents: 32	

### Q26 What grade are you currently in?

Answered: 34 Skipped: 1



ANSWER CHOICES	RESPONSES	
Grade 9	100.00%	34
Grade 12	0.00%	0
TOTAL		34